Step | MB.000.13























EASY INSTALLATION IN ABOVEGROUND POOLS

Round step in the "wedding cake" style for aboveground pools with a deck, the Step II comes with two aluminum* handrails, step cups, a deck flange, and a front-loading ballast.



Add light!







9015-RGB/BT

Easy to install

· Choice of white LED lights or colors, Bluetooth-controlled

701-0050/ MB.000.13_EN REV01/23 AVAILABLE: QC | CA | US | INT

For more information, visit

Step II | MB.000.13

Aboveground pool step





81 KG / 400 LBS Aximum Weight

ROTOMO





34.47 KG / 76 I



40.5 X 48 X 48 IN 02.9 X 122 X 122 C





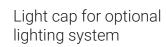
ABOVEGROUND

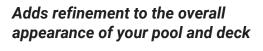




_

EASY ASSEMBLY





FRONT-LOADING COUNTERWEIGHT SYSTEM

This simple, removable counterweight system not only offets flotation but also makes winterizing your step easier.

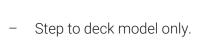




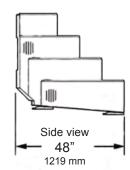
THE ULTIMATE IN LINER PROTECTION

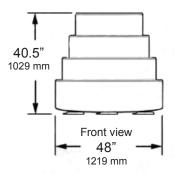
Combined with the counterweight system, the Step Cups will maximize protection of your liner while keeping the step in position at the bottom of your pool by a suction concept. No need for sandbags with a deck application. (canadian patent #2,612,816 - U.S. patent pending)

* It is not recommended to install aluminum handrails if your pool is operated with a salt system in order to avoid corrosion.



- Get in and out of your pool at your own pace.
- Relax while sitting and watch you children swim.
- Resistant to UV rays, impacts and pool maintenance chemicals.
- This step was not designed for physically-challenged people





701-0050/ MB.000.13_EN REV02/23 AVAILABLE: QC | CA | US | INT

For more information, visit

www.innovaplas.com

