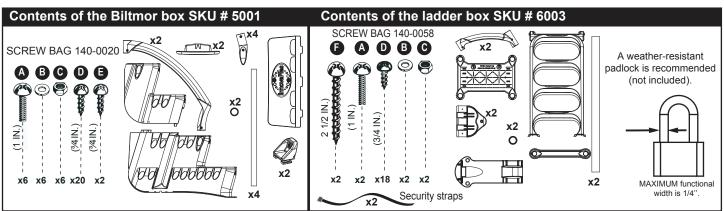
# **BILTMOR 5001 WITH CLASSIC LADDER 6003**

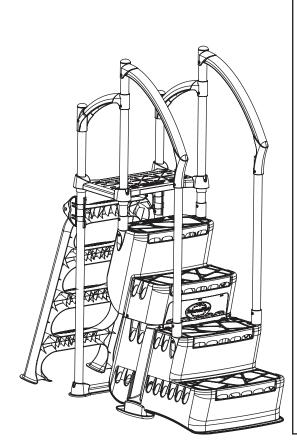


### WARNING

Install the step on a flat surface.

- Do not jump or dive from the step or ladder.
- Remove the step from water when temperatures drop below freezing.
- ▶ In winter, the step should be stored in an area protected from snow.
- Never lift the step by its handrails.
- ▶ Use BATTERY operated tools to avoid electric shock near water.
- Ensure no corrosive materials are added to the step or harware kit.
- ► The step must be installed per manufacturer's instructions.
- File off all stripped or sharp edges before assembly to avoid injuries and liner damage.
- The manufacturer is not responsible for damages or injuries caused by improper installation or use of product.
- To ease the installation of handrails and bolts, use a screwdriver to line up the holes.
- Maximum weight: 300 lbs / 135 kg.






nuts and washers provided. 3) Snap the door between the top and bottom module within the slots provided.

toward the corners.

Insert the two gussets in the slots and slide them

2) Assemble the two main modules with the six screws,





2257 route 139 Drummondville, Québec J2A 2G2 www.INNOVAPLAS.COM

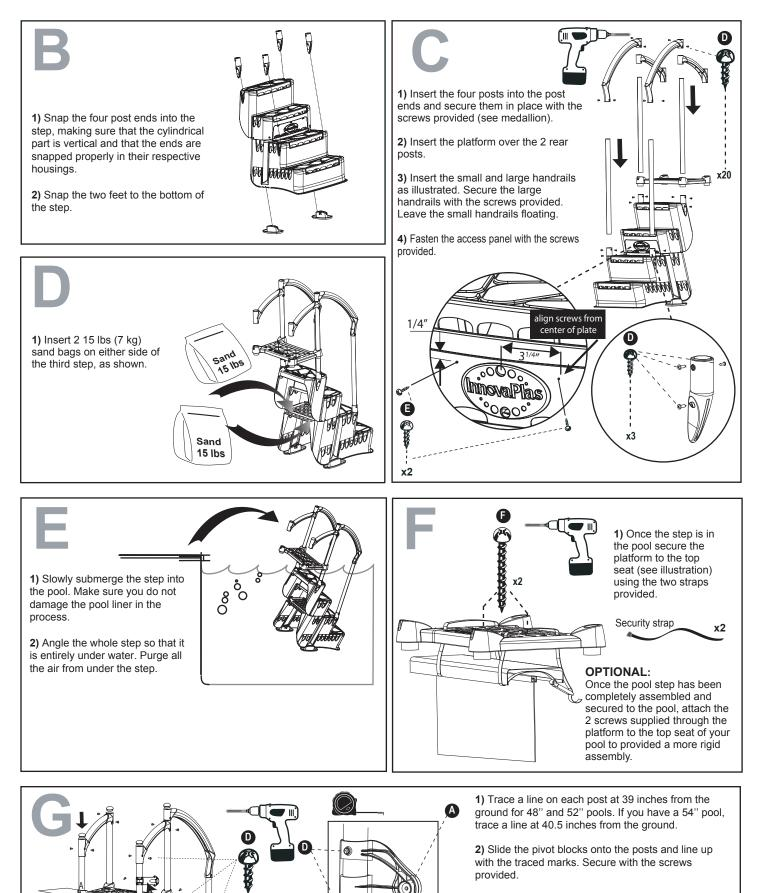
#### MANUFACTURER WARRANTY

1 year on step and ladder. 1 year on hardware.

PN:

REV. 02/07/2023

## **BILTMOR 5001 WITH CLASSIC LADDER 6003**



**3)** Attach the ladder base to the bottom of the posts with the screws provided.

**4)** Slide the posts through the platform. Slide the lock over right post between the platform and the handrail. Secure the platform using the screws provided.

**5)** Slide the posts through the handrails. Insert the post covers into the handrails. If they protrude too much, raise the handrails until the post covers are seated securely on the posts. Secure the short handrails in place with the screws provided.



1

 $\mathbb{D}$ 

I OCK

x18

2257 route 139 Drummondville, Québec J2A 2G2 www.INNOVAPLAS.COM

۲

align for 54'

align for 48"

& 52" pools

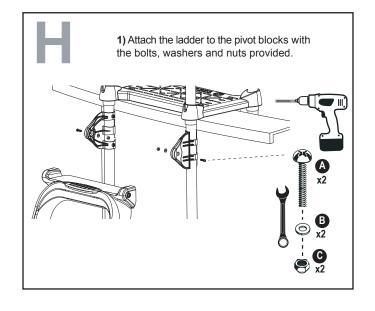
MANUFACTURER WARRANTY

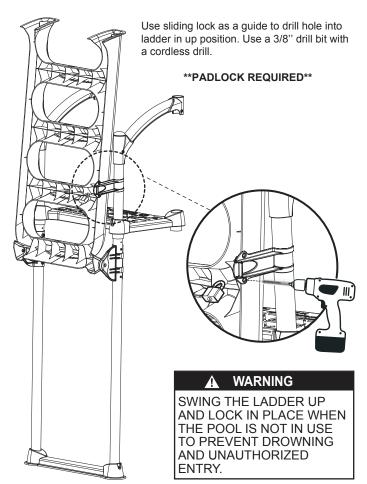
1 year on step and ladder. 1 year on hardware.

PN:

REV. 02/07/2023

# **BILTMOR 5001 WITH CLASSIC LADDER 6003**







2257 route 139 Drummondville, Québec J2A 2G2

WWW.INNOVAPLAS.COM

MANUFACTURER WARRANTY

1 year on step and ladder. 1 year on hardware.